## **WATER**



#### **EXPERIENCE, INNOVATION AND FUNCTION**

At B&B Molders we bring experience and innovation to every part we manufacture. Our products are built with high-quality resins that adhere to the following criteria.

- UV Resistant lifetime
- Impact resistant
- Paintable
- Chemically resistant to road salts and acids
- NSF, CSA and TEI certified (where applicable)
- Dimensionally stable

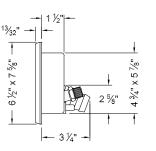
# EZ-GRIP™ Ergonomic and easy to use. Makes connecting to your brass water fill "EZ".

#### PAD PRINTING

Caution and warning labels permanently printed with UV resistant ink. No more labels!









CITY/GRAVITY WATER HATCH – PLASTIC VALVE					
PART ID	LOCK STYLE	COUPLER	LABEL	CUTOUT DIMENSION	OUTSIDE DIMENSION
K71W2 P	Key Lock	Plastic	Pad Print	4 3/4" H x 5 7/8" W	6 1/2" H x 7 5/8" W
K7DW2 P	Thumb Lock	Plastic	Pad Print	4 3/4" H x 5 7/8" W	6 1/2" H x 7 5/8" W
K7102 P	Key Lock	Plastic	None	4 3/4" H x 5 7/8" W	6 1/2" H x 7 5/8" W
K7D02 P	Thumb Lock	Plastic	None	4 3/4" H x 5 7/8" W	6 1/2" H x 7 5/8" W

Carton Quantities: 24 pieces. Carton Weight: 20 lbs. Color: Polar White

CITY/GRAVITY WATER HATCH - BRASS VALVE					
PART ID	LOCK STYLE	COUPLER	LABEL	CUTOUT DIMENSION	OUTSIDE DIMENSION
K71W2 6	Key Lock	Std.	Pad Print	4 3/4" H x 5 7/8" W	6 1/2" H x 7 5/8" W
K7DW2 6	Thumb Lock	Std.	Pad Print	4 3/4" H x 5 7/8" W	6 1/2" H x 7 5/8" W
K71W2 6 CC	Key Lock	EZ-Grip™	Pad Print	4 3/4" H x 5 7/8" W	6 1/2" H x 7 5/8" W
K7DW2 6 CC	Thumb Lock	EZ-Grip™	Pad Print	4 3/4" H x 5 7/8" W	6 1/2" H x 7 5/8" W
K7102 6	Key Lock	Std.	None	4 3/4" H x 5 7/8" W	6 1/2" H x 7 5/8" W
K7D02 6	Thumb Lock	Std.	None	4 3/4" H x 5 7/8" W	6 1/2" H x 7 5/8" W
K7102 6 CC	Key Lock	EZ-Grip™	None	4 3/4" H x 5 7/8" W	6 1/2" H x 7 5/8" W
K7D02 6 CC	Thumb Lock	EZ-Grip™	None	4 3/4" H x 5 7/8" W	6 1/2" H x 7 5/8" W

Carton Quantities: 24 pieces. Carton Weight: 25 lbs. Color: Polar White



PART ID	LOCK STYLE	COVER	LABEL	CUTOUT DIMENSION	OUTSIDE DIMENSION
497 AB 2P	N/A	Plastic	None	3 3/4" H x 6" W	5 5/16" H x 7 9/16" W



CITY/GRAVITY WATER DISH -			BRASS V	ALVE	
PART ID	LOCK STYLE	COVER	LABEL	CUTOUT DIMENSION	OUTSIDE DIMENSION
497 AD 26	N/A	Std.	None	3 3/4" H x 6" W	5 5/16" H x 7 9/16" W
497 AD 26 CC	N/A	EZ-Grip™	None	3 3/4" H x 6" W	5 5/16" H x 7 9/16" W

Carton Quantities: 24 pieces. Carton Weight: 12 lbs. Color: Polar White







CITY WATE	R HATCH -	PLASTIC	VALVE		
PART ID	LOCK STYLE	COVER	LABEL	CUTOUT DIMENSION	OUTSIDE DIMENSION
BGEW2 P	Key Lock	Plastic	Pad Print	4 3/4""H x 4 1/4" W	6 1/2" H x 6" W
BGDW2P	Thumb Lock	Plastic	Pad Print	4 3/4" H x 4 1/4" W	6 1/2" H x 6" W
BGE02 P	Key Lock	Plastic	None	4 3/4" H x 4 3/4" W	6 1/2" H x 6" W
BGD02 P	Thumb Lock	Plastic	None	4 3/4" H x 4 3/4" W	6 1/2" H x 6" W

Carton Quantities: 24 pieces. Carton Weight: 13 lbs. Color: Polar White

	-	3" -	-
<sup>13</sup> / <sub>32</sub> " —	-		
+	Ī		1
į. 			
6½"×6"			- 4 3/4" × 4 1/4"
6,7			24
<u> </u>		- <del> </del>	4
		1	1/2"

<b>CITY WATE</b>	R HATCH -	BRA
PART ID	LOCK STYLE	covi
BGEW2 6	Key Lock	Std.
BGDW2 6	Thumb Lock	Std.
BGEW2 6 CC	Key Lock	EZ-Grip
BGDW2 6 CC	Thumb Lock	EZ-Grip
BGE02 6	Key Lock	Std.
BGD02 6	Thumb Lock	Std.

CITY WATER HATCH – BRASS VALVE					
PART ID	LOCK STYLE	COVER	LABEL	CUTOUT DIMENSION	OUTSIDE DIMENSION
BGEW2 6	Key Lock	Std.	Pad Print	4 3/4" H x 4 1/4" W	6 1/2" H x 6" W
BGDW2 6	Thumb Lock	Std.	Pad Print	4 3/4" H x 4 1/4" W	6 1/2" H x 6" W
BGEW2 6 CC	Key Lock	EZ-Grip™	Pad Print	4 3/4" H x 4 1/4" W	6 1/2" H x 6" W
BGDW2 6 CC	Thumb Lock	EZ-Grip™	Pad Print	4 3/4" H x 4 1/4" W	6 1/2" H x 6" W
BGE02 6	Key Lock	Std.	None	4 3/4" H x 4 1/4" W	6 1/2" H x 6" W
BGD02 6	Thumb Lock	Std.	None	4 3/4" H x 4 1/4" W	6 1/2" H x 6" W
BGE02 6 CC	Key Lock	EZ-Grip™	None	4 3/4" H x 4 1/4" W	6 1/2" H x 6" W
BGD02 6 CC	Thumb Lock	EZ-Grip™	None	4 3/4" H x 4 1/4" W	6 1/2" H x 6" W

Carton Quantities: 24 pieces. Carton Weight: 22 lbs. Color: Polar White

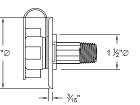


%e" →	3"
4 ½"∅	3 ½" ♡
-	3/4"

CITY WATE	R DISH –	PLASTIC V	ALVE		
PART ID	LOCK STYLE	COVER	LABEL	CUTOUT DIMENSION	OUTSIDE DIMENSION
321 B 2P	N/A	Plastic	None	3 1/2" Dia.	4 1/2" Dia.

Carton Quantities: 48 pieces. Carton Weight: 8 lbs. Color: Polar White





CITY WATI	ER FLANGE	– PLAST	IC VALVE		
PART ID	LOCK STYLE	COVER	LABEL	CUTOUT DIMENSION	OUTSIDE DIMENSION
160 85 A 2P	N/A	Plastic	None	1 1/2" Dia.	3" Dia.

Carton Quantities: 48 pieces. Carton Weight: 7 lbs. Color: Polar White

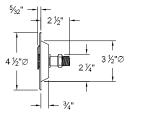


→ 1 <sup>1</sup> / <sub>16</sub> " <del>  -</del>
3/16"
3"Ø 1½"Ø
- 1 <sup>3</sup> / <sub>4</sub> e"

CITY WATER FLANGE – BRASS VALVE					
PART ID	LOCK STYLE	COVER	LABEL	CUTOUT DIMENSION	OUTSIDE DIMENSION
160 85 A 26	N/A	Std.	None	1 1/2" Dia.	3" Dia.
160 85 A 26 CC	N/A	EZ-Grip™	None	1 1/2" Dia.	3" Dia.

Carton Quantities: 48 pieces. Carton Weight: 7 lbs. Color: Polar White





CITY WATER DISH - BRASS VALVE					
PART ID	LOCK STYLE	COVER	LABEL	CUTOUT DIMENSION	OUTSIDE DIMENSION
321 B 26	N/A	Std.	None	3 1/2" Dia.	3 1/2" Dia.
321 B 26 CC	N/A	EZ-Grip™	None	3 1/2" Dia.	4 1/2" Dia.

Carton Quantities: 48 pieces. Carton Weight: 18 lbs. Color: Polar White





-	1 ½"	<b>-</b>		
<sup>13</sup> / <sub>32</sub> " —	-			
1				<u> </u>
9				7,4
6½"×6"		72	+	4 ¾" × 4 ½"
9 -		H477	3"	<b>4</b> <sup>∞</sup> ⁄ <sub>4</sub>
				Ŧ
		3"		

GRAVITY WATER HATCH						
PART ID	LOCK STYLE	LABEL	CUTOUT DIMENSION	OUTSIDE DIMENSION		
JFEW2	Key Lock	Pad Print	4 3/4" H x 4 1/4" W	6 1/2" H x 6" W		
JFDW2	Thumb Lock	Pad Print	4 3/4" H x 4 1/4" W	6 1/2" H x 6" W		
JFE02	Key Lock	None	4 3/4" H x 4 1/4" W	6 1/2" H x 6" W		
JFD02	Thumb Lock	None	4 3/4" H x 4 1/4" W	6 1/2" H x 6" W		

Carton Quantities: 24 pieces. Carton Weight: 15 lbs. Color: Polar White

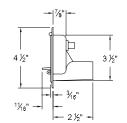
	-
	4)
45	

 ½" <del></del>	1"		
			<u>+</u>
— 6 ½" × 5"	A	2"	4 %"×3 %"
1	- 23/4" -		Ť

LOCKABLE GRAVITY WATER HATCH					
PART ID	LOCK STYLE	LABEL	CUTOUT DIMENSION	OUTSIDE DIMENSION	
A6102	Key Lock	None	4 3/8" H x 3 1/8" W	6 1/4" H x 5" W	

Carton Quantities: 24 pieces. Carton Weight: 14 lbs. Color: Polar White





LOCKABLE GRAVITY WATER DISH					
PART ID	LOCK STYLE	LABEL	CUTOUT DIMENSION	OUTSIDE DIMENSION	
370 A 2	Snap Lock	None	3 1/2" Dia.	4 1/2" Dia.	

Carton Quantities: 48 pieces. Carton Weight: 8 lbs. Color: Polar White



GRAVITY WATER DISH						
PART ID	LABEL	CUTOUT DIMENSION	OUTSIDE DIMENSION			
321 A 23	None	3 1/2" Dia.	4 1/2" Dia.			

Carton Quantities: 48 pieces. Carton Weight: 8 lbs. Color: Polar White

	-	2 ½"	-
1	_	Þ	+
4 ½"		TTTTT	3 1/2
		1444	
7/16" -	<b>-</b>    -	-	
	-	- 3/4"	

GRAVITY I	GRAVITY WATER DISH WITH BLOWOUT PREVENTER					
PART ID	LABEL	CUTOUT DIMENSION	OUTSIDE DIMENSION			
321 A 23X	None	3 1/2" Dia.	4 1/2" Dia.			

Carton Quantities: 48 pieces. Carton Weight: 8 lbs. Color: Polar White

Prevents garden hose from overfilling fresh water tank.

Overfilling fresh water tank may result in damage to tank or unit.



PART ID: 241 88B Also sold separately.



GRAVITY SPOUT		
PART ID	222/224F	

Carton Quantities: 48 pieces. Carton Weight: 5 lbs.

Color: Polar White

Sold only as a kit. Fits 1 3/8" hose. No tools or clamp required.



GRAVITY SPOUT		
PART ID	222/224	

Carton Quantities: 48 pieces. Carton Weight: 5 lbs. Color: Polar White cap, strap, spout. Fits 1 3/8" & 1 1/4" hose.

Hose clamp required.







EZ-GRIP™ COUPLER COVER			
PART ID	COLOR		
616 05E PW	Polar White		
616 05E BK	Black		
616 05E GY	Gray		

Carton Quantities: 100 pieces Carton Weight: 5 lbs.

Ergonomic and easy to install press-fit design makes connecting your garden hose "EZ".

Fits all brass couplers.

The ergonomic design is standard on all plastic check valves.



Product shown in use

## **SCREW-IN COUPLER COVER**

Carton Quantities: 25 pieces Color: Polar White

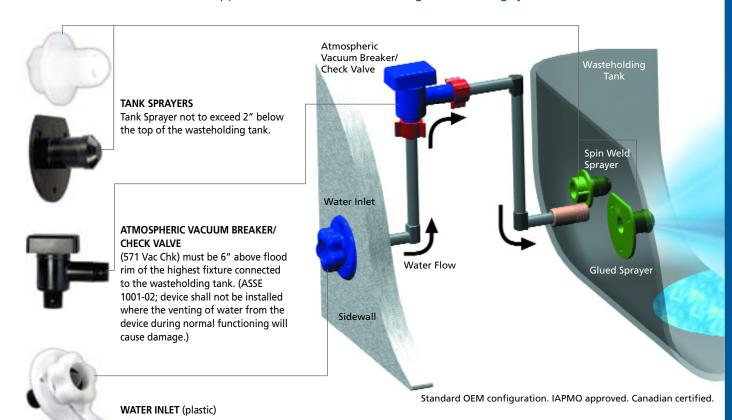
To Order: Add "SS" to end of any water fill with a check valve. Only sold in water fill assembly.



Product shown in use

## THE FLUSHER

THE FLUSHER protects your black water tank from buildup and blockages. This easy-to-install system eliminates the need for hooking up hoses inside the RV to flush out the holding tank. Plus, it helps control unpleasant odors. THE FLUSHER meets all applicable codes for wasteholding tank flushing systems.



### Ask for THE FLUSHER system by name or part number.

THE FLUSHER - GLUED			
PART ID	TANK STYLE	ITEMS INCLUDED	
571 2P	ABS	Water Inlet, Atmospheric Vacuum Breaker/ Check Valve, Glued Tank Sprayer, Warning Label, Installation Instructions	

THE FLUSHER – SPIN WELD			
PART ID	TANK STYLE	ITEMS INCLUDED	
571 2PS	Roto/H.D.P.E.	Water Inlet, Atmospheric Vacuum Breaker/Check Valve, Warning Label, Installation Instructions	
631		Spin Weld Sprayer*	

<sup>\*</sup> Spin weld sprayer can be shipped separately to tank manufacturer.

#### Replacement Parts for THE FLUSHER Also Available:

571 Vac Chk	Vacuum Breaker/Check Valve
571 Sprayer	Glued Sprayer
631 Sprayer	Spin Weld Sprayer
160 85 A 2PZ	Water Inlet (plastic)
160 85 A 2Z	Water Inlet (brass)

14				<u>_</u>
,		37	R	
	M O L	DE	R S	
		110		

www.bandbmolders.com

58471 Fir Road, Mishawaka, IN 46544 Phone: 574-259-7838, Fax: 574-259-7939

